



RELOCATABLE ENSUITES
Custom Designed Pre Fabricated Portable Ensuites & Toilet Blocks

WE CUSTOMISE

Relocatable Ensuites designs and manufacture all of our products. We are a leading supplier of portable toilets, ablutions and ensuites. This gives us the ability to build virtually any design with any level of finish required for your project. We can custom design and build a portable building to your exact requirements and/or environmental conditions providing the perfect solution for your needs.

WE MANUFACTURE

We specialise in manufacturing toilet and ablution blocks designed to operate in remote areas or locations where water or sewer services may not be available.

Some of previous custom designed client projects have included:

Portable Shower Blocks
Portable Toilets
Portable Bathroom (Shower & Toilet) Blocks

No Job Too Big. No Job Too Small.

Please call Dale on 0407 094 894 or email: enquiries@relocatableensuites.com.au

Welcome to Relocatable Ensuites. My name is Dale Bull and I am the founder and creator of an incredible product that I custom design and make based on people's needs and wants. I am a qualified Sheet Metal Worker, having worked in the industry for over 30 years, I have ran many successful businesses and am enjoying the creating of my toilet blocks and ensuites. I believe in using good quality products, fittings and furnishings and I pride the workmanship and the quality of my relocatable ensuites and toilets. I am passionate about my business and I look forward in sharing this amazing product with you.



ENSUITES DESIGNED & CREATED BY RELOCATABLE ENSUITES



ENSUITE

2.4m width x 1.8m depth x 2.4m height

This Ensuite Includes:


- 50mm Wall Surf Mist Panels
- Corrugated Roofing
- · Standard Hardwired Electricals
- · Mains Pressure Plumbing
- · Standard Door Entry External Surf Mist Panel Door with Entrance Set
- 600mm x 500mm Sliding Window with Flyscreen
- · Standard Fibreglass Shower Cubicle & Screen (Optional Glass Extra)
- · Single Pan & Cistern
- Toilet Roll Holder
- · Vanity Unit with Ceramic Hand Basin
- · Towel Rail
- Vinyl Flooring throughout











ENSUITES DESIGNED & CREATED BY RELOCATABLE ENSUITES



ENSUITE WITH SEPTIC TANK


2.4m width x 1.8m depth x 2.4m height (3.1m off ground)

This Ensuite Includes:


- · 50mm Wall Surf Mist Panels
- Corrugated Roofing
- Standard Hardwired Electricals
- · Mains Pressure Plumbing
- · Standard Door Entry External Surf Mist Panel Door with Entrance Set
- · 600mm x 500mm Śliding Window with Flyscreen
- · Standard Fibreglass Shower Cubicle & Screen (Optional Glass Extra)
- · Single Pan & Cistern
- · Toilet Roll Holder
- · Vanity Unit with Ceramic Hand Basin
- · Towel Rail
- Vinyl Flooring throughout
- 2000Litre Above Ground Septic Tank
- Fully Certified













TOILETS DESIGNED & CREATED BY RELOCATABLE ENSUITES



SINGLE TOILET BLOCK

1.2m width x 1.8m depth x 2.4m height

This Ensuite Includes:

- · 50mm Wall Surf Mist Panels
- · Corrugated Roofing
- · Standard Hardwired Electricals
- 500mm x 300mm Sliding Window with Flyscreen
- · Mains Pressure Plumbing
- · Standard Door Entry External Surf Mist Panel Door with Entrance Set
- Mirror
- · Toilet Roll Holder
- · Single Pan & Cistern
- · Towel Rail











TOILETS DESIGNED & CREATED BY RELOCATABLE ENSUITES



DOUBLE TOILET BLOCK

2.4m width x 1.8m depth x 2.4m height with separation wall

This Ensuite Includes (DOUBLE):

- 50mm Wall Surf Mist Panels
- Corrugated Roofing
- Standard Hardwired Electricals
- 500mm x 300mm Sliding Window with Flyscreen
- · Mains Pressure Plumbing
- · Standard Door Entry External Surf Mist Panel Door with Entrance Set
- Mirror
- · Toilet Roll Holder
- · Single Pan & Cistern
- · Towel Rail













WE VALUE QUALITY



WE VALUE YOU

CALL DALE BULL

0407 094 894 OR EMAIL: ENQUIRIES@RELOCATABLEENSUITES.COM.AU



RELOCATABLE ENSUITES

Custom Designed Pre Fabricated Portable Ensuites & Toilet Blocks